How to find your fund source on the Quality First Extranet:

To access the FTF extranet, please go to the following website or click here:

https://extranet.azftf.gov/extranet/Pages/default.aspx

1. Click Log In

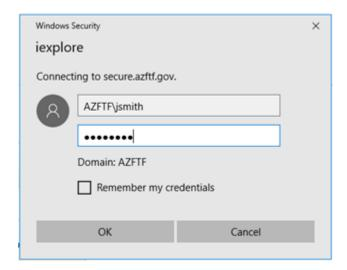
Log In

Reset Password and Retrieve Forgotten Username

Please use the links below to Reset Password or to Retrieve Username.

To Reset your password, click on the link below and enter your USERNAME (AZFTF $\$ ismith) Reset forgotten password

2. Log in window will pop up to enter Username and Password.



- a) Username must include backslash (\); not a forward slash.
 - This is typically the first initial of first name and last name.
- b) Password is case sensitive

3. Click OK. You will be on the main Dashboard. Click on Quality First Graphic.



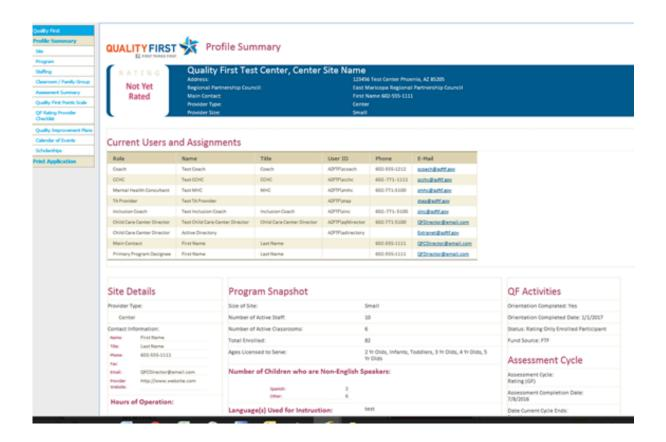
4. Click on "Quality First Participants" link.



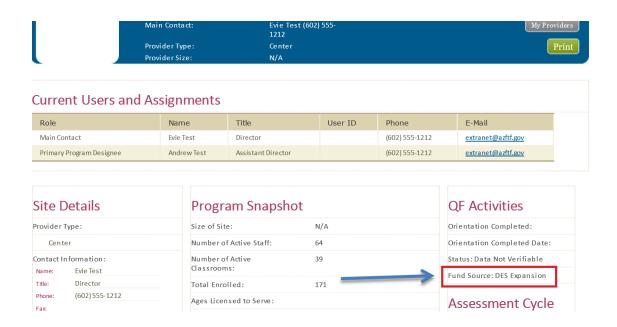
5. Click "Select" to access your Profile.



6. The first page is the Profile Summary.



7. View the "QF Activities" section of the page. The fund source is identified here. If your fund source is "DES Expansion", your program will be notified by the end of May 2024 about your transition.



Still have questions? Contact your Quality First coordinator or coach, or the Quality First Team at 602.771.5000 or QualityFirst@FirstThingsFirst.org